



### WITH SPRING RETURN SAFETY FUNCTION 10 Nm | 15 Nm | MODULATED CONTROL









# NESM24.2-10/15(S)

NENUTEC spring return damper actuators have been developed to operate and position air dampers of different sizes that perform safety functions. For several application as frost hygiene and smoke control in technical building installations.

- Damper size 2 m<sup>2</sup> / 3 m<sup>2</sup>
- Power supply AC/DC 24V
- Control DC 0...10V
- 2 Auxiliary switches (SPDT)
- Shaft dimensions
  Ø 13 to 19 mm round / 8 to 12 mm square
- Minimum shaft length 40 mm
- Selectable direction of rotation by reversing actuator
- Adjustable angle of rotation (mechanical)
- Actuator with 1000 mm cable connection
- Customer version (on request)

Pictures might not correspond with technical data.

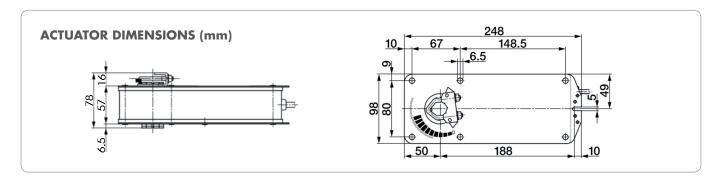
### MODEL SELECTION TABLE

Torque	Running time	(Spring)	Power supply	Auxiliary switch	Model / Type
	(Power)				
10 Nm	120 sec	15 sec	AC/DC 24V ± 15%	No	NESM24.2-10
10 Nm	120 sec	15 sec	AC/DC 24V ± 15%	2 x SPDT	NESM24.2-10S
15 Nm	120 sec	15 sec	AC/DC 24V ± 15%	No	NESM24.2-15
15 Nm	120 sec	15 sec	AC/DC 24V ± 15%	2 x SPDT	NESM24.2-15S





### WITH SPRING RETURN SAFETY FUNCTION 10 Nm | 15 Nm | MODULATED CONTROL




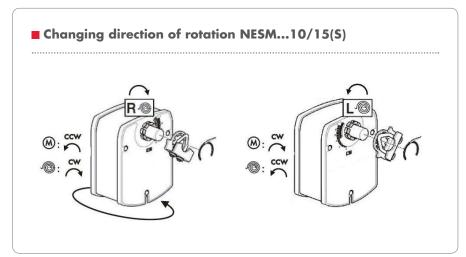
	NESM24.2-10(S) / NESM24.2-15(S)	
Torque	10 Nm / 15 Nm	
Damper size	$2 \text{ m}^2 / 3 \text{ m}^2$	
Shaft dimensions	Ø 13 to 19 mm round / 8 to 12 mm square	
Power supply	AC 24V / DC 24V ± 15%	
Frequency	50 - 60 Hz	
Control signal Y (input)	010 VDC	
Feedback position U (output)	010 VDC	
Power consumption		
- Operating	2.4 W	
- End position	0.5 W	
For wire sizing	10 VA	
Auxiliary switch rating	3A AC 230V	
Parallel operation	yes (review performance data)	
Protection class	III 🚸	
Angle of rotation	0° 90° (max. 95°)	
Angle of limiting	45° 90° in 5° steps	
Weight	2.7 kg	
Life cycle actuator	Min. 60'000 emergency settings	
Sound level motor and spring return	M. 45 dB (A) S. 65 dB (A)	
IP protection	IP 54 (dust protected & protected against splash water)	
Operating temperature	-20°+50° C / IEC 721-3-3	
Non-operating temperature	-30°+80° C / IEC 721-3-2	
Ambient humidity	5%95% rH non condensing	
Maintenance	Maintenance free	
Mode of operation	Type I / EN 60730-1	
EMC	CE according to 2004/108/EC	
Low voltage directive	CE according to 2006/95/EC	

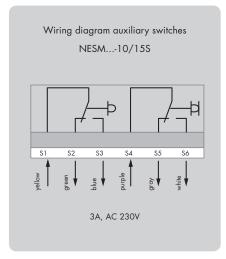




### WITH SPRING RETURN SAFETY FUNCTION 10 Nm | 15 Nm | MODULATED CONTROL

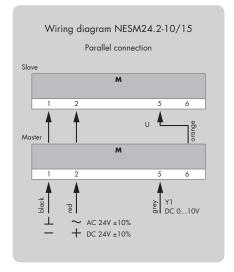






### Auxiliary switches

The auxiliary switches for NESM-10S actuators are not adjustable. The switching points are fixed at  $5^{\circ}$  for switch **a** and at  $85^{\circ}$  for switch **b**.



#### **■ Remark**

Parallel connection of maximum five NESM-10/15(S) actuators is possible. The power consumption and distance between master and slave must be observed.

For more details of installation and commissioning, please observe our mounting instruction manual M-NESM-10/15(S).



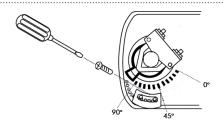


### WITH SPRING RETURN SAFETY FUNCTION 10 Nm | 15 Nm | MODULATED CONTROL

### ■ Mechanical limiting angle of rotation NESM...-10/15 series

Adjustment of mechanical limiter

- 1. Take limiting element and screw delivered with the actuator
- 2. Place limiting element at appropriate position \*
- 3. Tighten screw
- \* Working range of 90° can be reduced up to 45°.



# Ŵ

#### **SAFETY NOTES**

- The NE... actuators are not allowed to be used outside the specified field of application as described at the front page of this data sheet.
- Only to be installed by skill educated persons. Any legal regulations or issued by authorities must be observed during installation.
- The NE... actuator may only opened by NENUTEC manufacturer site. Device does not contain any parts that can be replaced by user.
- The electrical connection cable must not be removed from the NE... actuator.
- This actuator includes electrical and electronic components and may not be disposed as household garbage. Please consider the local valid legislation.
- AC 24V 50/60 Hz DC 24V: Connect via safety isolating transformer.
- AC 230V: To isolate from the main power supply, the system must incorporate a device which disconnects the phase conductor (with at least 3 mm contact



#### **IMPORTANT REMARKS**

This actuator includes electrical and electronic components and may not be disposed as household garbage. Please consider the local valid legislation.

AC/DC 24V: Connect via safety isolating transformer. AC 230V: To isolate from the main power supply, the system must incorporate a device which disconnects the phase conductor (with at least a 3 mm contact gap).

Consult NENUTEC representatives for specific requirements and material selections for your intended application. The entire content of this technical datasheet is protected by copyright with all rights reserved ©.

The performance specifications are nominal and conform to acceptable industry standards. NENUTEC shall not be liable for damages resulting from misapplication or misuse of its products.

#### **CUSTOMISED VERSION**

NENUTEC offers you actuators in customised versions, e.g. with your own brand name, with colour-coordinated applications and with your particular demand on request.

Please contact us for further information.

#### NENUTEC AG

Schachenstrasse 80

CH - 8645 Jona/SG - Switzerland

T: +41 55 224 40 60 info@nenutec.com

www.nenutec.com

Distributor