

Tension/compression force transducer With integrated swivel head

Accuracy: 0,2%

Output signal: 4...20 mA; 2-wire



Description

Swivel heads are important machine elements with regard to rotary motions, pivoting or tilting movements. More and more in such applications forces are to be measured. Especially for that reason tecsis developed a swivel head force transducer using latest thin film technology.

Head dimensions are fixed according to DIN 648 (DIN ISO 12240-4), measure series E, internal connection thread according to measure series K. This also corresponds with the connection measures of standard pneumatic cylinders according to ISO 8139. Bearings are maintenance-free and suited for alternating load. Transducers can be treated with alternating load up to 50%.

Force transducers can be mounted on lifting cylinders directly. E.g. in this way they can be used for measuring connecting forces or detecting overloads.

Thanks to thin film technology (atomic bonding between strain gages and transducer) swivel head force transducers are very robust and long-term stable. An integrated amplifier delivers an output signal of 4...20 mA. Swivel head force transducer fulfils the regulations of EMC according to directive EN 61326.

Other geometries, nominal loads and electrical outputs can be realized on request.

Features

- thin film implants (instead of conventional bonded foil strain gauges)
- corrosion free stainless steel
- · integrated amplifier
- · small temperature drift
- · high long term stability
- high shock and vibration resistance
- · for dynamic or static measurements
- · good repeatability
- easy to install

Measuring ranges

 Tension and compression forces 18 / 34 / 45 kN

Applications

- Electric, pneumatic and hydraulic lifting cylinders
- Connecting rods

Model: F2303

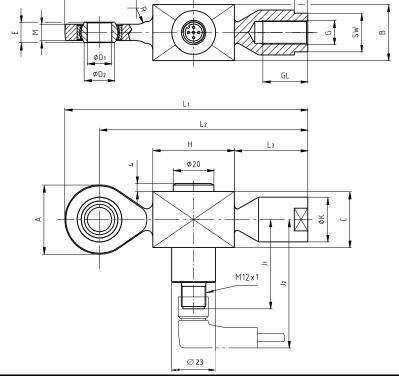
Technical data

1 ECHINICAI UAIA								
Model	F2303							
Nominal load F _{nom}	18 / 34 / 45 kN							
Accuracy	< 0,2 % v.E.							
Limit load	150 % F _{nom}							
Breaking load	> 300 % F _{nom}							
Combined error	≤± 0.2 % of F.S.							
Hysteresis	≤± 0.1 % of F.S.							
Max. dynamic load	± 50 % F _{nom} acc. to DIN 50100							
Creep, 30 min. at F _{nom}	≤± 0.1 % of F.S.							
Cross sensitivity (signal with 100% nominal force with 90°)	< 5 %							
Nominal deflection	< 0.1 mm							
Nominal temperature range	-20 +80 °C							
Service temperature range	-40 +80 °C							
Storage temperature range	-40 +85 °C							
Temperature effect - span	≤± 0.2 % of F.S. / 10K							
- zero signal	≤± 0.2 % of F.S. / 10K							
Vibration resistance	20g, 100h, 50150Hz acc. to DIN EN 60068-2-6							
Protection type (acc. to EN 60 529/IEC 529)	IP 67							
Noise emission	acc. to EN 61326							
Noise immunity	acc. to EN 61326							
Electrical protection	Reverse voltage, overvoltage and short circuit protection							
Analogue ouput								
- Output signal	4 20 mA; 2-wire							
 Current consumption 	Signal current							
 Power requirement 	10 30 V DC for current output							
- Burden	≤ (UB–6 V)/0,024 A							
- Response time	\leq 1 ms (within 10 % 90 % F_{nom})							
- Electrical connection	Circular connector M 12x1, 4-pin							
Material of measuring device	Stainless steel							

of F.S. = full scale value Construction: stainless steel (1.4542) material

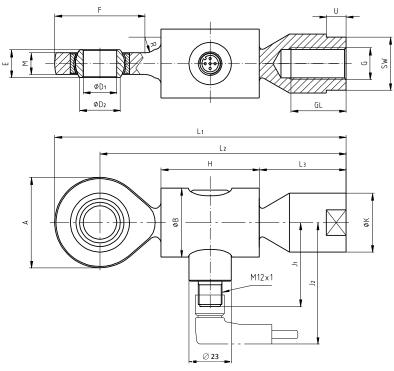
Dimension

Version 18 kN



Nominal load	A	В	O	ØD _{1-0,008}	ØD ₂	ш	F	G	GL	Н	J ₁	J ₂	ØK	L ₁	L ₂	L ₃	M	sw	U
18 kN	34	27	27	12	15	10	35	M12x1,25	22	40	44	63	22	119	102	36	8	19	8

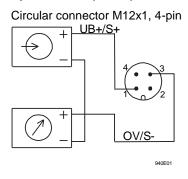
Version 34 / 45 kN



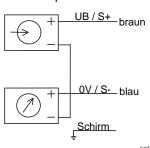
Nominal load	A	ØB	ØD _{1-0,008}	ØD₂	E	F	G	GL	Н	J₁	J ₂	ØK	L ₁	L ₂	L ₃	М	sw	U
34 kN	46	35	17	20,7	14	46	M16x1,5	28	50	43	62	30	148	125	44	11	27	12
45 kN	53	54	20	24,2	16	54	M20x1,5	33	54	44	63	35	171	144,5	54	13	32	13

Electrical connection

Anlogue output 4..20mA (2-wire)







Pin configuration of connector M12x1 (4-pin) /

Open cable outlet of the tecsis standard connection cable (STL 288, black)

	420 mA (2 – wire)								
	Pin	cable outlet							
Supply: UB+	1	brown							
Supply: 0V	3	blue							
Signal: S+	1	brown							
Signal: S-	3	blue							
<u></u>	thread M12x1	screen							