

- Miniature push button
- Ratings up to 16A, 250V ac
- 8A Inductive current rating
- Illuminated and nonilluminated
- Single and double pole
- Latching and momentary
- 'H' slotted for custom actuator
- Industry standard panel cutout
- Panel cut out:



16(4)A 250Vac T85, 1E4 (10,000 Operations) 12(2)A 250Vac T105, 1E4 (10,000 Operations) 8(8)A 250Vac T105, 5E4 (50,000 Operations) 6(6)A 250Vac T125, 5E4 (50,000 Operations)



12A 250Vac DP, 13A 250Vac SP 250Vac 1hp, 125Vac 1/2hp UL 85°C, file E45221, CSA file LR10990

(In house test)

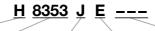
10(10)A 250Vac



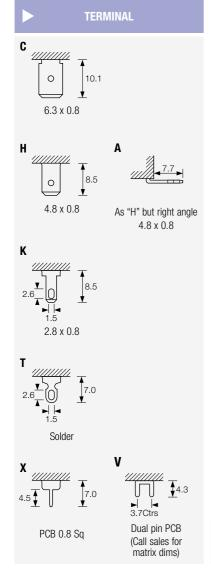
**RoHS** compliant

3mm contact gap.

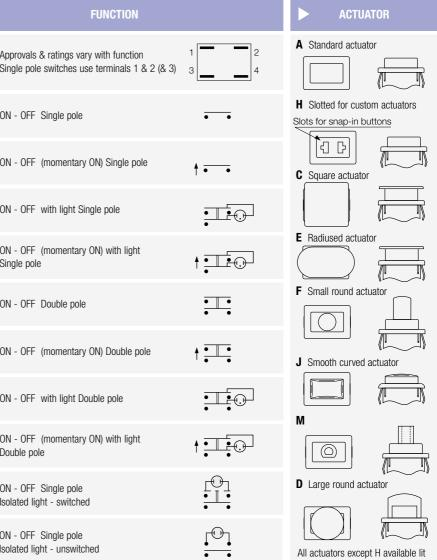
Technical data on pages 4 & 5 (switches), 6 (indicators).



TERMINAL FUNCTION ACTUATOR BODY PRINT, COLOUR, ETC



<b>&gt;</b>	FUNCTION		
	Approvals & ratings vary with function Single pole switches use terminals 1 & 2 (& 3)	2 3 4	
8300	ON - OFF Single pole		
8301	ON - OFF (momentary ON) Single pole	<b>↑</b> • •	
8303	ON - OFF with light Single pole		
8304	ON - OFF (momentary ON) with light Single pole	<b>†</b>	
8350	ON - OFF Double pole	•	
8351	ON - OFF (momentary ON) Double pole	↑ <u>• • • • • • • • • • • • • • • • • • •</u>	
8353	ON - OFF with light Double pole		
8354	ON - OFF (momentary ON) with light Double pole	↑ <b></b>	
8355	ON - OFF Single pole Isolated light - switched		
8356	ON - OFF Single pole Isolated light - unswitched		

















**OPTIONS** 







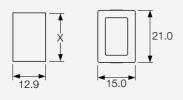
H8350HB --Example of actuator



Panel cut-out Bezel
Cut-outs must be punched in the direction of insertion

**B** Standard body

**E** Softline style body with radiused bezel



Dimensions for snap-in fixing

Panel	
thickness	Dimension X
0.75-1.24	19.1/19.2
1.25-1.99	19.3/19.4
2.00-3.00	19.7/19.8

X and V PCB terminals. Additional dummy terminals may be supplied for extra support.

#### Finish

Matt finish standard except on J and D actuators which are gloss

# Colour

Call sales for custom colours A full range is available for large orders

# **Legend printing**

Select from the examples or call sales for custom legends

## **Special buttons**

Some of the many options are shown Call sales for the full range

#### L167 Protective cover

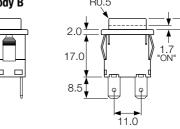
(designed to IP65)

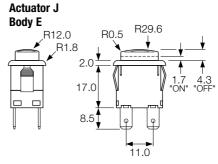


Snaps on to switch bodies fitted with "A" or "J" style actuators but increases effective panel thickness by 0.8mm

# **DIMENSIONS** (mm)

### Actuator A Body B





Spacing between centre of terminals 1 & 3 or 2 & 4 is 10.0mm

# **Examples of printing**

