


# All stainless steel safety gauges for ultra high pressures

Nominal sizes ND 160
Connection position bottom, radial



### **Description**

The ultra high pressure gauge program covers ranges of 0 ... 2500 bar to 0 ... 10000 bar. The instruments are available in accuracy class 1.0, 0.6 resp. 0.25.

The use of special materials with highest durability is one of the main requirements for the production of pressurized instrument parts.

The measuring element is a helical Bourdon tube with a concentric shape. The connection is made of Nickel-Chrome-Titanium alloy.

The solid front between measuring system and dial and the blow-out back (acc. to EN837-1/S3) are part of the safety features of the ultra high pressure gauges.

#### **Features**

- Measuring system of high corrosionresistant materials
- o Corrosion resistant
- o Rugged construction
- o Fulfils highest safety requirements
- Solid front between measuring system and dial
- o Dampening by liquid filling of case (option)

#### Measuring ranges

0 ... 2500 bar to 0 ... 10000 bar

## **Applications**

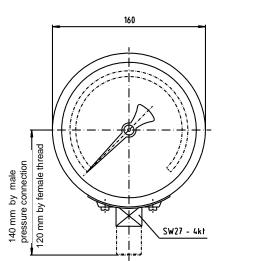
Processing technology,
research and development, machine building,
high pressure test benches, burst test benches,
liquid jet cutting equipment, ballistics.

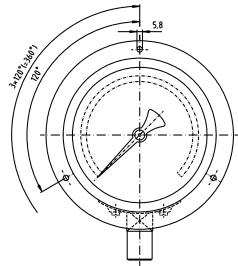
Models: P1705, P1706, P1709

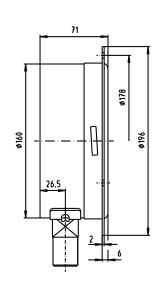
# **Technical data**

Models	P1705	P1706	P1709	Options
Nominal size	160			
Symbol				
Accuracy class to EN 837-1	1.0	0.6	0.25	
Ranges bar	0 2500; to max. 10000	0 2500; to max. 6000	0 2500; to max. 4000	
Applications	3/4 full scale value			
Overrange protection	1.05 full scale value			
Housing	1.4301 with blow-out back, solid front			
Bezel	Stainless steel 1.4301 bayonet ring			
Mounting	Stainless steel polished			Front flange, gauge holder
Window	Laminated safety glass			
Dial	Aluminium white, black imprint Aluminium, mirrored			
Pointer	Aluminium, black			Max. indicating pointer for cl. 1.0
Movement	Stainless steel			
Measuring element	Stainless steel			
Connection	Stainless steel			
- position	radial bottom			
- thread	adjacent connections are additionally available:			
	M 16 x 1.5 female with cone 60°; other;			
	9/16-18 UNF-3B female with cone 60°;			
	M 27 x 2 for sealing lens with cone 60°; (max. 4000 bar)			
	G3/4 A to ISO 228/1 (max. 4000 bar)			
	Attention: 10000 bar is only possible in connection with			
	5/8-18 UNF-3B female with cone 60° (Autoclave Engineers)			
Liquid filling	with instrument is		without	Glycerine filling
Protection	IP 65 EN 60 529/IEC 529			
Temperatures - Medium - Ambient	Tmin20°C, Tmax. 100°C Tmin25°C, Tmax. 60°C			
Weight	2.0 kg			3.2 kg with glycerine filling

# **Dimensions**







#### Thread connection for ultra high pressure gauges:

