

All stainless steel pressure gauges with Bourdon tube, with and without glycerine filling

Accuracy class 1.0

Nominal sizes ND 100 Connection position bottom, radial or back, eccentric

License:





Description

The all stainless steel pressure gauges are ideal for the hard conditions and the resulting high demands on pressure measurement in production facilities in chemical industry and other comparable branches. Resistance to aggressive media and environments is achieved by using highgrade materials such as stainless steel both for the measuring system and the case.

The glycerin-filled version is damped for wear-protection should pulsating pressures and mechanical vibrations occur. The measuring system is of accuracy class 1.0, has overrange protection amounting to 1.3 times the max. rating and can be loaded up to the full scale value.

A series of installation possibilities enables adaption to special requirements and installation conditions.

Features

- o Stainless steel case and measuring system
- o Protection IP 65
- o Accuracy class 1.0
- o For use up to full scale value
- o Overrange protection 1.3 times max.
- o Case with or without filling

Measuring ranges

0 ... 0.6 bar to 0 ... 1000 bar

Applications

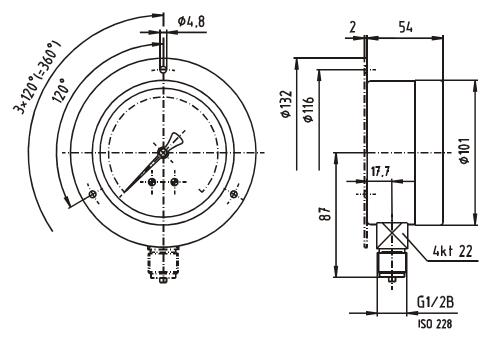
Chemical and petrochemical industry; Foodstuffs and beverages industry; Plastics and paper industry; Machine and apparatus construction

Models: P2324, P2325, P2328, P2329

Technical data

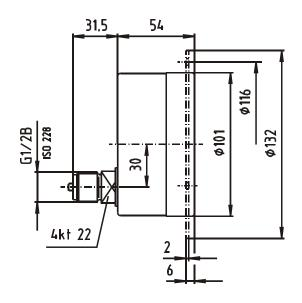
Models	P2324	P2325	P2328	P2329	Options
Nominal size	100				·
Symbol	II - II	15 - 15 - 15 - 15 - 15 - 15 - 15 - 15 -	15 - U	35 — 15	
Accuracy class	1.0 to EN 837-1				
Ranges	0 0.6 bar to 0 1000 bar negative gauge pressure				
Application	Constant load: up to full scale value Alternating load: up to 0.9 x fullscale value				
Overpressure protection	1.3 x , short-time				1.5 to 2 x max. rating depending on range
Liquid filling	none	Glycerine	none	Glycerine	
Case	Stainless steel 1.4301 , bare Pressure relief opening (sealed with rubber cover)				Stainless steel 1.4301, polished,
Bezel	Stainless steel 1.4301				
Mounting	without				Front flange, ss 1.4301 polished Rear flange stainless steel 1.4301, blank Triangular bezel, ss polished with U-clamp, steel zinc plated
Window	Laminated safety glass				Plexiglass
Dial	Alumimium, white, scale and imprint black				Dual scale
Pointer	Aluminium, black				microadjustable pointer, red Al marker pointer on dial marker pointer on plexiglass with key adjustment or fixed knob
Movement	Stainless steel				plastic gearing and bearing; oil-damped pointer spindle (Manocont)
Measuring element	Stainless steel 316 L (Bourdon tube up to 60 bar, helical tube from 100 bar)				Monel: Model P2200 and P2201
Connection	Stainless steel 316 L				Monel: Model P2200 and P2201
- position	bottom back eccentric				
- thread	G 1/2 B; (1/2-14 NPT; 1/4-18 NPT; M 20 x 1.5)				Other threads on request, protective cap for thread
Temperatures					
- Medium	Tmin 20°C, Tmax. +200°C	Tmin 20°C, Tmax. +100°C	Tmin 20°C, Tmax. +200°C	Tmin 20°C, Tmax. +100°C	
- Ambient	Tmin 40°C, Tmax. +60°C	Tmin 20°C, Tmax. +60°C	Tmin 40°C, Tmax. +60°C	Tmin 20°C, Tmax. +60°C	
Temperature drift	0.4%/10K if deviation from normal temperature 20°C				
Throttle	without				Ø 0,3; Ø 0.4; Ø 0.8
Protection	IP 65 acc. to EN 60 529 / IEC 529				
Weight	0.6 kg	1.0 kg	0.6 kg	1.0 kg	

Dimensions

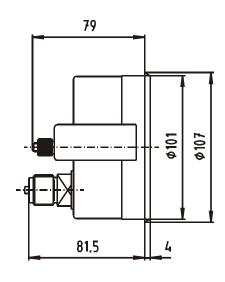


Model P2324 / P2325 hole pattern for front and rear flanges

Model P2324 / P2325 rear flange



Model P2328 / P2329 front flange



Model P2328 / P2329 with triangular bezel and U-clamp

Modifications reserved